

THE DOWNTOWN WINDSOR BUSINESS IMPROVEMENT ASSOCIATION 484 PELISSIER ST., WINDSOR, ONTARIO N9A 4K9 DWBIA@DOWNTOWNWINDSOR.CA DOWNTOWNWINDSOR.CA 519-252-5723

DOWNTOWN WINDSOR BIA MARKETING & EVENTS STRIKING COMMITTEE AGENDA

Date: Thursday, September 21, 2023 Time: 5:30 PM

Location: DWBIA Offices, 484 Pelissier Street

Chris MacLeod

COMM	ITTEE:
------	--------

Professional Services:

Bars & Nightclubs: Andrew Corbett

Hotels/Tourism/Retail: Sunny Bhatti

Restaurant (licensed): Olivia Holt

Ward 3 Councillor: Renaldo Agostino

DWBIA Executive Director: Debi Croucher

DWBIA Administrator: Janice Dyett

1. CALL TO ORDER

• Reading of Land Acknowledgement

We [I] would like to begin by acknowledging that the land on which we gather is the traditional territory of the Three Fires Confederacy of First Nations, which includes the Ojibwa, the Odawa, and the Potawatomi. The City of Windsor honours all First Nations, Inuit and Métis peoples and their valuable past and present contributions to this land.

• Adoption of the distributed agenda

2. DISCLOSURE OF PERCUNIARY INTEREST

3. ADOPTION OF THE MINUTES

• Minutes of Meeting on August 3, 2023

4. REGULAR BUSINESS ITEMS

- Ouellette Car Cruise update
- Buskers update
- Beach Volleyball Tournament update
- Social media reports
- Co-operative Member Advertising for the Holidays
- Activation of Khan Courts Halloween
- U.S. Marketing Campaign update

5. UPCOMING MEETINGS

DWBIA Board of Directors Tuesday, September 26, 2023

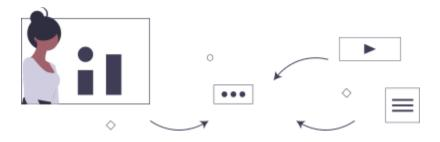
DWBIA Marketing & Events Striking Committee Thursday, October 5, 2023

DWBIA Infrastructure & Development Striking Committee Thursday, October 12, 2023

DWBIA Board of Directors Tuesday October 24, 2023

ADJOURNMENT

A quorum of three (3) voting members is required for DWBIA Board Meetings





Facebook Analytics - Page

Downtown Windsor BIA

Aug 01, 2023 to Aug 31, 2023

(Timezone: PST)





8.1K

Hooray!

Page Reach



↑ 32% from previous period

Page Engagement

7 1.1K

↓ 19% from previous period

Page Clicks



↓ 644% from previous per...

New Fans



↑ 48% from previous period

Posts Published



Great Going!





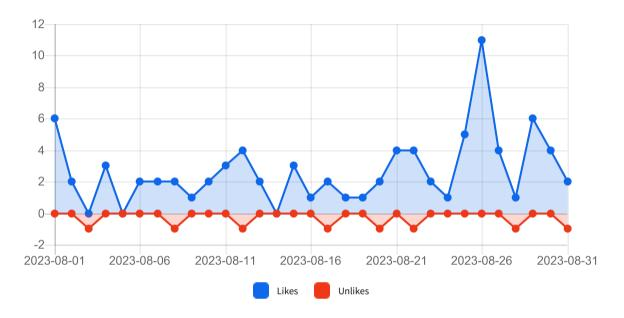






Audience Growth

Number of fans (likes on your page) you have gained and lost each day



Audience Insights

Since Previous Period



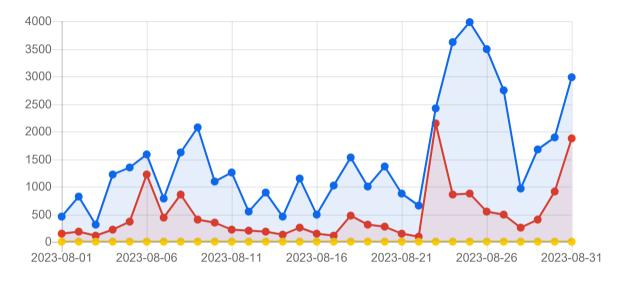
Total Page Likes	8147
Net New Likes	75
Organic Likes	83
Paid Likes	0
Unlikes	8





Impressions

Number of times content from your page appeared on someone's screen



Impression Insights

Since Previous Period



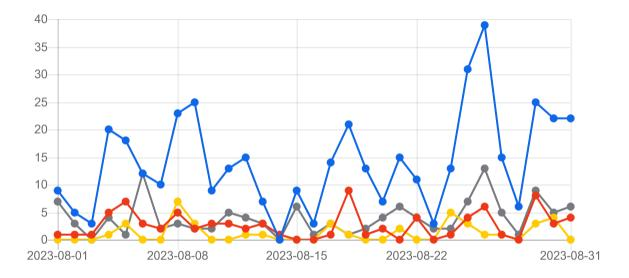
Organic	46275
<mark>-</mark> Paid	0
🧧 Viral	15124





Audience Engagement

Audience Engagement shows the number of likes, comments and shares on your posts



Engagement Insights

Since Previous Period



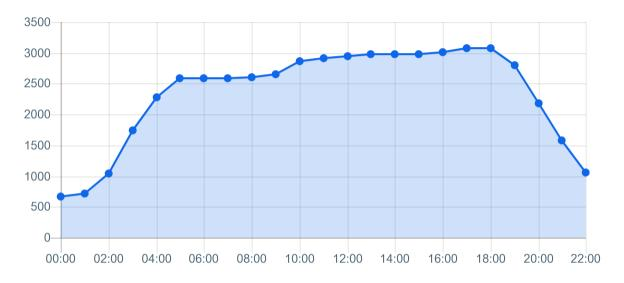
4





Active Fans

Number of fans active on Facebook at each hour of the day



Fans Online

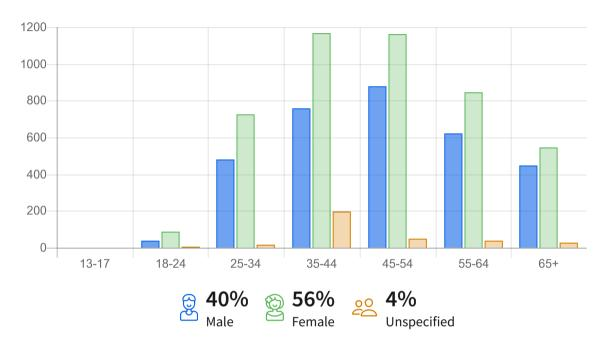
Sunday	
	5792
Monday	
	5831
Tuesday	
	5922
Wednesday	
	5902
Thursday	
	5918
Friday	
	5905
Saturday	
	5893





Audience Demographic (Fans)

Demography breaks down the composition of your fans and audience



Audience Location

Canada	7540
	7540
United States 316	
Romania 16	
India 15	
Mexico	

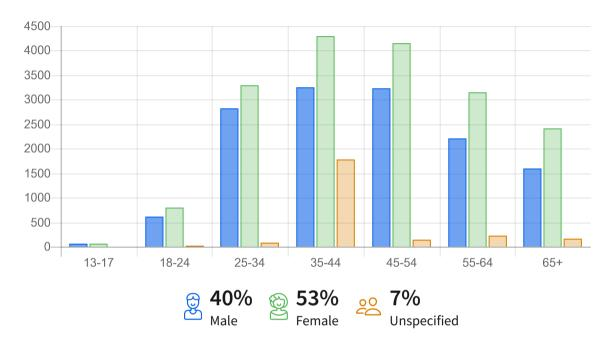
15





Audience Demographic (Reach)

Demography breaks down the composition of your fans and audience



People Reached

Canada	
	28707
United States 3461	
Philippines 528	
United Kingdom 371	
Australia	

205





Most Active Commenters



Kirsten Davison Comments: 1



Walter Manzig Comments: 1



Cathy Cooke Comments: 1

Most Active Likers



Chris MacLeod Likes: 8



Likes: 8

Likes: 27

Catharina Blommers

David Faulkner Likes: 6

Most Active Sharers



Our West End Community Renewal & Advocacy

Shares: 4

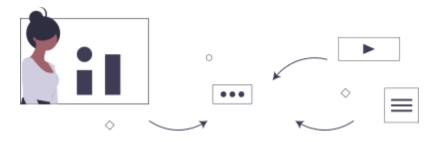


YQG Synergy - So we can all Win in Windsor



Mayor Drew Dilkens Shares: 1



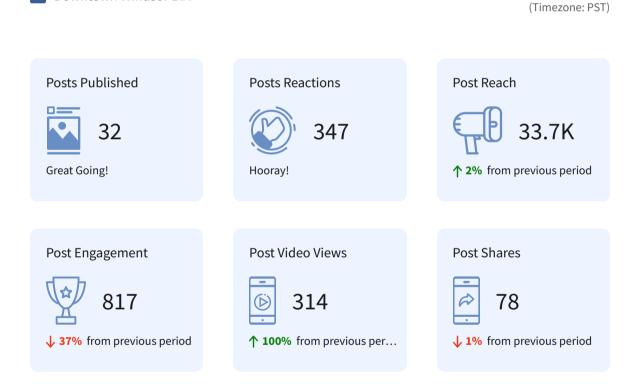


Downtown Windsor BIA



Aug 01, 2023 to Aug 31, 2023

Facebook Analytics - Posts







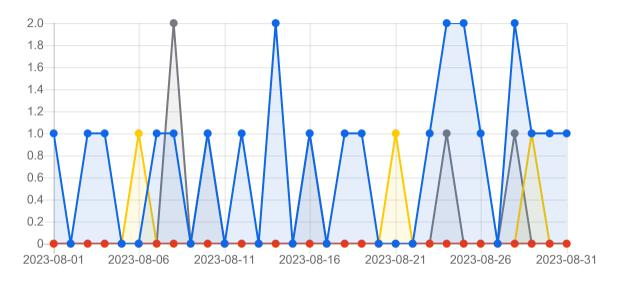






Post Type

See the different types of post you have published over the time



Post Type

Since Previous Period

↓ **17.95%** Total Posts Decreased

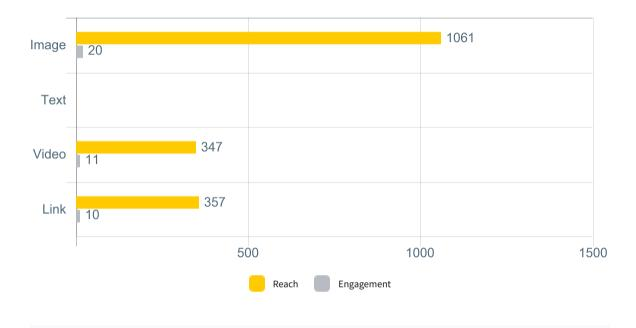
Image posts	23
Text posts	0
🦰 Video posts	3
Link posts	6





Median Reach and Engagement

This graph shows how each of your content type performed in terms of reach and engagement



Post Type

Number of posts for each post type



Image posts	23
Text posts	0
Video posts	3
Link posts	6





Posts			Reach	Engagement	Reactions	Shares	View Time
	~	Buskers on the Block continues with this exciting Saturday lineup! Who will you stop to see? Publish On: Aug 31, 2023 04:00 pm	333	5%	12	3	N/A
5	~	The enchanting sounds and sights of the 'Buskers on the Block' initiative are set to Publish On: Aug 30, 2023 05:51 pm	1.1K	3%	10	3	N/A
Reserve City Publics	~	The Mark Boscariol 48-Hour FlickFest is a component of WIFF that celebrates the ingenuity an Publish On: Aug 29, 2023 08:00 pm	463	1%	3	1	N/A
		Calling All Artists and Artisans: Register for the 9th Annual Downtown Arts Fair as part of Publish On: Aug 29, 2023 04:20 pm	250	2%	1	1	Omin





Posts			Reach	Engagement	Reactions	Shares	View Time
	*	"The Volleyball Beach Bash is more than just a tournament; it's a symbol of our city's vibrant Publish On: Aug 28, 2023 08:00 pm	2.5K	3%	28	7	N/A
SEPT. 8-10, 2023 EVERTHERITAL FALA	~	We're getting so excited for the The Rescue Relay, the 5K Run with First Responders, The Tug Publish On: Aug 28, 2023 04:01 pm	529	4%	12	4	N/A
	(Le)	Remember the electrifying heyday of beach volleyball in Windsor? That buzz is coming Publish On: Aug 28, 2023 01:27 pm	234	2%	3	0	N/A
	~	Happy #DWFM morning! Head down for fresh, local produce and delicious baked goods. Publish On: Aug 26, 2023 12:04 pm	1.2K	1%	5	0	N/A





Posts			Reach	Engagement	Reactions	Shares	View Time
	*	Coming up tomorrow! Here's this Saturday's slate for Buskers on the Block. Publish On: Aug 25, 2023 08:00 pm	2.0K	3%	21	6	N/A
	~	Registration for the 2023 Mark Boscariol 48-Hour FlickFest is officially open! The 48-Hour Publish On: Aug 25, 2023 04:00 pm	1.1K	1%	8	3	N/A
	~	"This is not just a game, but a celebration of community, sportsmanship, and giving bac Publish On: Aug 24, 2023 08:30 pm	1.1K	3%	10	2	N/A
2 0 0 FHREFEST SEPTEMBER 10, 223 	~	Windsor's FIREFEST is back with its 10th edition showcasing firefighting skills at the Riverfro Publish On: Aug 24, 2023 08:00 pm	1.0K	2%	15	2	N/A





Posts			Reach	Engagement	Reactions	Shares	View Time
	P.	In a triumphant return, Windsor is set to bring back the legendary Volleyball Beach Bash Publish On: Aug 24, 2023 07:21 pm	486	2%	4	0	N/A
	~	Who watched the Amazing Race Canada come through downtown Windsor? Did you see them wh Publish On: Aug 23, 2023 04:01 pm	5.6K	2%	21	1	N/A

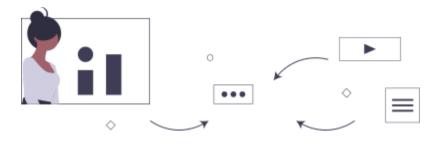




Popular Hashtags

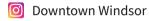
Most popular hashtags used in your posts

DWFM





Instagram - Profile



Aug 01, 2023 to Aug 31, 2023 (Timezone: PST)

Followers



8.7K

Hooray!

Profile Views



↑ 36% from previous period

Website Clicks

44

↑ 63% from previous period







Reach



↑ 8% from previous period

Impressions



55.0K

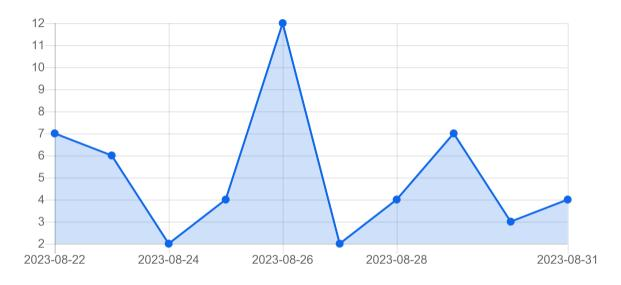
↑ 28% from previous period





New Followers

Discover the number of New Followers that you have gained since last period.



Followers Insights

Since Previous Period

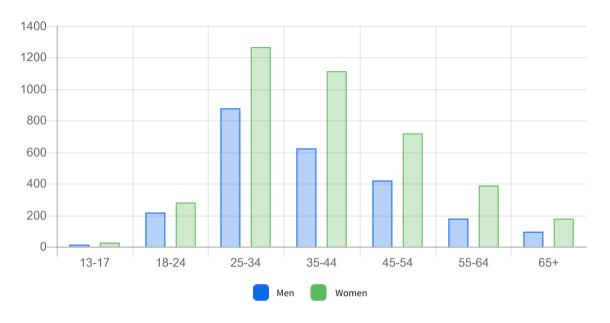






Audience Demographic

Understand your audience demographics based on gender and age.



Gender Insights

Since Previous Period



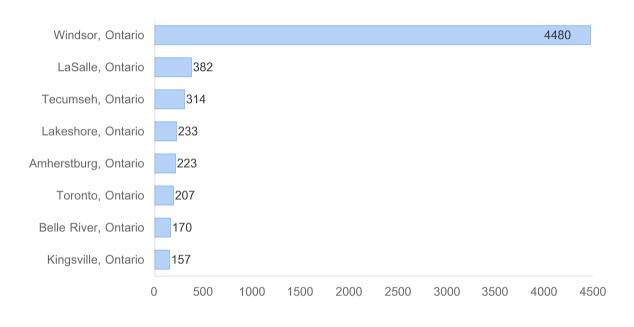






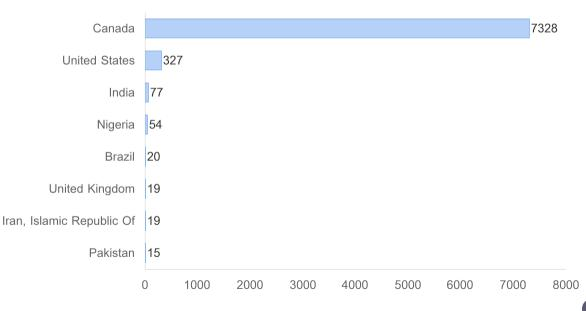
Locations (Cities)

See the places where your followers are concentrated.



Locations (Countries)

See the places where your followers are concentrated.



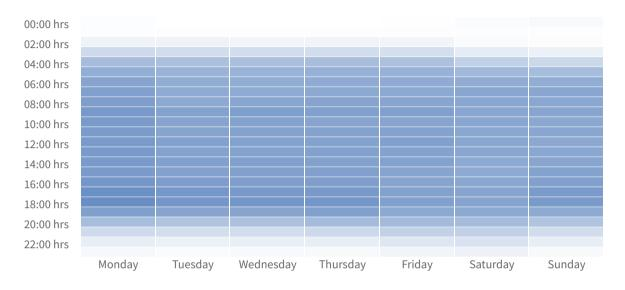
4






Followers Online Activity

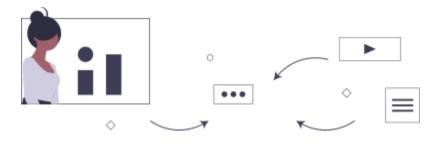
Glance at your followers activity to determine when your audience is most likely to engage with your content.



Fans Online

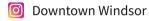


5

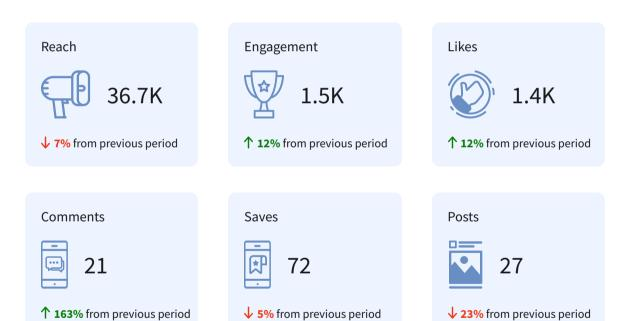




Instagram - Posts



Aug 01, 2023 to Aug 31, 2023 (Timezone: PST)







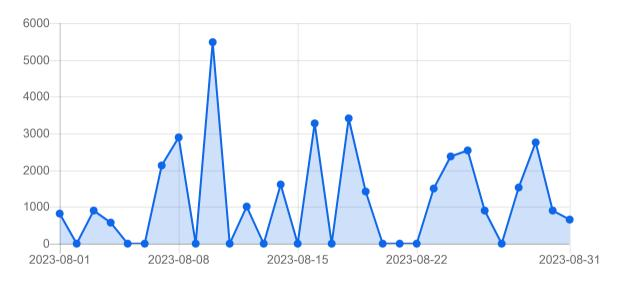






Reach

Discover how your unique visitors have changed over time.



Reach Insights

Since Previous Period



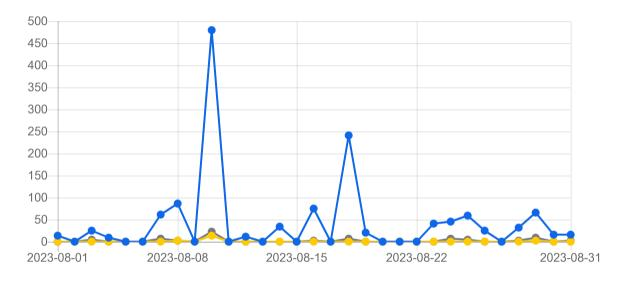






Post Engagement

Post Engagement shows the number of likes, comments and saves on your posts.



Engagement Insights

Since Previous Period



Likes	1358
Comments	21
Saves	72





Posts		Likes	Comments	Reach	Impressions	Saves	Engagement
	 Buskers on the Block continues with this exciting Saturday Publish On: Aug 31, 2023 09:00 am 	17	1	656	867	3	21
	 The enchanting sounds and sights of the 'Buskers on the Publish On: Aug 30, 2023 10:51 am 	15	0	896	968	0	15
FlickFest Rose City Patties	 The Mark Boscariol 48-Hour FlickFest is a component of WIFF Publish On: Aug 29, 2023 01:00 pm 	10	0	593	650	0	10
	 Calling All Artists and Artisans: Register for the 9th Annual Publish On: Aug 29, 2023 09:20 am 	57	2	2.2K	2.4K	8	67





Posts		Likes	Comments	Reach	Impressions	Saves	Engagement
	 "The Volleyball Beach Bash is more than just a tournament; Publish On: Aug 28, 2023 01:00 pm 	22	0	823	884	1	23
SEPT. 8-10, 2023	We're getting so excited for the The Rescue Relay, the 5 Publish On: Aug 28, 2023 09:00 am	9	1	702	785	1	11
	 Happy #DWFM morning! Head down for fresh, local Publish On: Aug 26, 2023 05:04 am 	24	0	890	948	1	25
	Coming up tomorrow! Here's this Saturday's slate for Publish On: Aug 25, 2023 01:00 pm	13	0	1.1K	1.2K	3	16





Posts		Likes	Comments	Reach	Impressions	Saves	Engagement
	 Registration for the 2023 Mark Boscariol 48-Hour FlickFest is Publish On: Aug 25, 2023 09:00 am 	47	0	1.5K	1.5K	1	48
	 "This is not just a game, but a celebration of Publish On: Aug 24, 2023 01:30 pm 	25	0	1.1K	1.2K	1	26
SEPT. 8-10, 2023	 Windsor's FIREFEST is back with its 10th edition showcasing Publish On: Aug 24, 2023 01:00 pm 	21	0	1.3K	1.4K	6	27
	 Who watched the Amazing Race Canada come Publish On: Aug 23, 2023 09:00 am 	42	0	1.5K	1.7K	1	43





Posts			Likes	Comments	Reach	Impressions	Saves	Engagement
	*	Today's live entertainment starts at 5pm with Busker Publish On: Aug 19, 2023 10:46 am	20	0	1.4K	1.5K	0	20
	~	The streets of Windsor are about to be painted with the Publish On: Aug 18, 2023 09:00 am	241	1	3.4К	3.7К	7	249

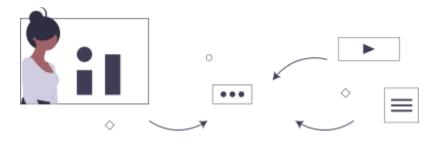




Hashtag Performance

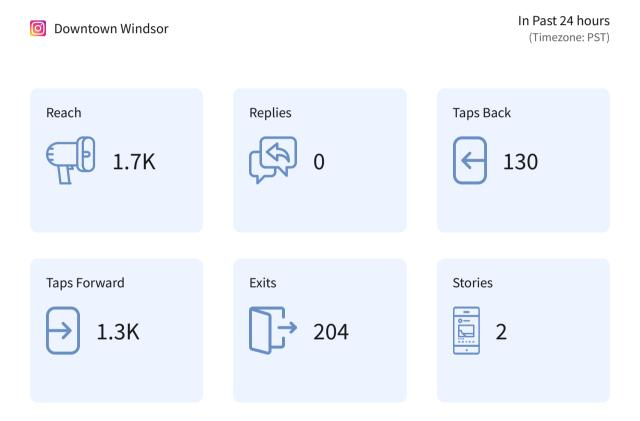
See how your hashtags could be affecting your reach and engagement rates.

Hashtag	Post Count	Average Reach	Average Engagement
DowntownWindsor	17	1361	57
WindsorOntario	17	1361	57
YQG	17	1361	57
BuskersOnTheBlock	2	776	18
DWFM	2	731	17
WIFF	1	593	10
48HourFlickFest	1	593	10
ArtsFair	1	2170	67





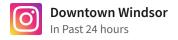
Instagram - Stories







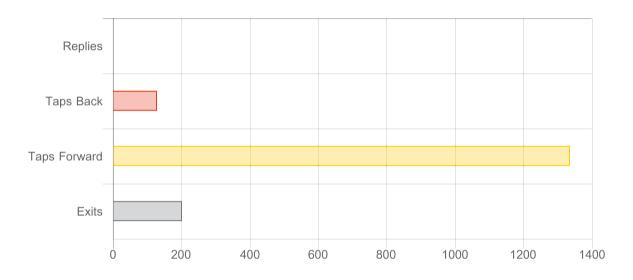






Stories Performance

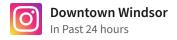
Explore how people are viewing and interacting with your stories.



Stories Insights

Since Previous Period


Replies	0
Taps Back	130
E Taps Forward	1336
Exits	204





Stories Individual Performance

Stories			Backs	Exits	Forwards	Impressions	Reach	Replies
	, S		110	135	693	825	820	0
		Publish On: Sep 20, 2023 01:28 am						
		The response earlier downtown.	20	69	643	884	884	0
Constanting of the second		Publish On: Sep 20, 2023 01:27 am						

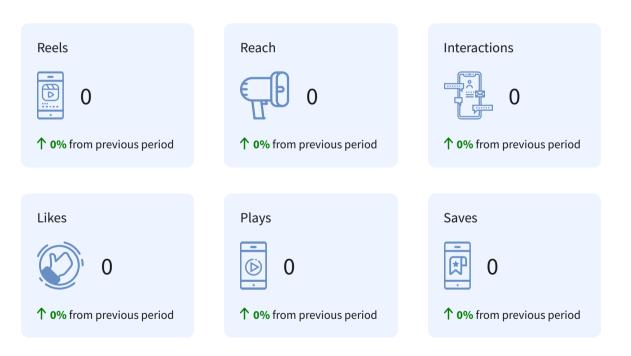




Instagram - Reels



Aug 01, 2023 to Aug 31, 2023 (Timezone: PST)













Reach

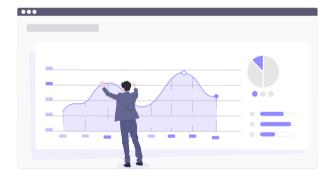
Discover how your unique visitors have changed over time.



No data found

Reach Insights


Since Previous Period







Interactions



Interaction shows the number of likes, saves, comments and shares on your reels.



Interaction insights

Since Previous Period







Performance - No Reels found

See how each of your reels performed over time.







Hashtag Performance

See how your hashtags could be affecting your reach and interactions

